

## **BaseVan Initial Inspection**

Inspection details

Name of inspector	Franklyn T Bromfield
Date of inspection	08/01/2024
Signature	J. J

#### Vehicle details

Verilore details	
Vehicle registration	GN11KKE
Vehicle chassis no.	ZFA25000001876839
Miles (if in km, multiply by 0.62)	65909
Make	FIAT
Model	DUCATO
Transmission	Manual, 6 speed
Factory immobiliser installed	Yes
Speed limiter installed	Yes
Drive configuration	FWD
Gross vehicle weight	4600kg
Towing capacity	-
Tow bar installed	No


## Off side front

Age (month/year) Manufactured	19/21
Make, brand.	GT Radial
Tyre size	225/75/R16
Pressure 1	
Pressure 2	
Wearing / Perishing (inner)	none
Wearing / Perishing (outer)	None
tread depth (mm)	7
General comments	straight tyre, minimal wear and tear



# **BaseVan Initial Inspection**

Images of tyre




## Near side front

Age (month/year) Manufactured	19/21
Make, brand.	GT Radial
Tyre size	225/75/R16
Pressure 1	
Pressure 2	
Wearing / Perishing (inner)	none
Wearing / Perishing (outer)	None
tread depth (mm)	7
General comments	straight tyre, minimal wear and tyre same as other side



# **BaseVan Initial Inspection**

Images of tyre




## near side rear

Age (month/year) Manufactured	06/18
Make, brand.	Michelin
Tyre size	225/75/R16
Pressure 1	
Pressure 2	
Wearing / Perishing (inner)	none
Wearing / Perishing (outer)	None
tread depth (mm)	8
General comments	very good tyre, some kerb rashing but causing no problems



# **BaseVan Initial Inspection**

Images of tyre



## Off side rear


Age (month/year) Manufactured	32/21
Make, brand.	Budget
Tyre size	225/75/R16
Pressure 1	
Pressure 2	
Wearing / Perishing (inner)	none
Wearing / Perishing (outer)	None
tread depth (mm)	8
General comments	great tyre, no wear or tear

Powered by **\* fastfield** 



# **BaseVan Initial Inspection**

Images of tyre



## off side Inner (for twin wheel vans)

Is the vehicle a twin wheel axle? (if no don't fill out)	No
Age (month/year) Manufactured	
Make, brand.	
Tyre size	
Pressure 1	
Pressure 2	
Wearing / Perishing (inner)	
Wearing / Perishing (outer)	

Powered by **\* fastfield** 



# **BaseVan Initial Inspection**

tread depth (mm)	
General comments	
Images of tyre	

near side Inner (for twin wheel vans)

Tical side lillor (for twill w	
Is the vehicle a twin wheel axle? (if no don't fill out)	No
Age (month/year) Manufactured	
Make, brand.	
Tyre size	
Pressure 1	
Pressure 2	
Wearing / Perishing (inner)	
Wearing / Perishing (outer)	
tread depth (mm)	
General comments	
Images of tyre	

#### Spare wheel

Opare wricer	
Spare installed? (If no, don't fill out)	No
Age (month/year) Manufactured	
Make, brand.	
Tyre size	
Pressure 1	
Pressure 2	
Wearing / Perishing (inner)	
Wearing / Perishing (outer)	
tread depth (mm)	
General comments	
Images of tyre	

### **Vehicle locking**

Factory central locking fitted?	Yes
Response from key fob?	
Response from in-cab locking button?	Yes
Do all the doors lock from central locking function?	All



# **BaseVan Initial Inspection**

Select the following doors that lock.	N/S Front, O/S Front, N/S Rear, O/S Rear, N/S SL
Method of locking	Fob
In conclusion can all the doors be locked in some way and thus the vehicle can be left unattended at night safely?	
	A COLUMN TO A COLU

How many keys present at time of inspection?



Comment	works as shou

## In cab checks

Number of seats (cab only)	Driver & 2 passenger
Cab heater check	Works on all settings
Comment on cab heater	great



# **BaseVan Initial Inspection**

Electric windows present	Yes
Cab windows function check	Driver side function, Passenger side function
Air conditioning present	No
Charging socket present (cigarette lighter)	Yes
Function working?	Yes
Radio / Media system fitted?	Yes
Radio / media system check	Not functioning
Reverse camera present?	No
Reverse camera functioning?	N/A
Show any damage or missing items	

## General mechanical checks

Fuel level	1/2 Full
Oil level	Full
Oil conditon	Clean
Start up, chassis battery check	Started without jump pack
Start-up from cold	2 seconds
Exhaust smoke from cold	Normal
Output Voltage of Alternator test	13.8
Chain or Belt driven engine?	Chain
If belt any proof of change?	-
Coolant condition	Clean
Coolant level	Full
Anti-freeze temperature check	-15
Washer fluid	Full
Brake fluid	Full
Power steering fluid	Maximum
Dashboard warning light	No warning lights
OBD Scan results	



# **BaseVan Initial Inspection**

Engine bay photo



Comment