

### **Inspection details**

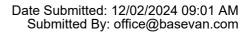
| Name of inspector  | Franklyn T Bromfield |
|--------------------|----------------------|
| Date of inspection | 12/02/2024           |
| Signature          | FR                   |

#### Vehicle details

| Vehicle registration               | YJ56UVD           |
|------------------------------------|-------------------|
| Vehicle chassis no.                | ZCFC358300D324145 |
| Miles (if in km, multiply by 0.62) | 29450             |
| Make                               | lveco             |
| Model                              | Daily             |
| Transmission                       | Manual, 5 speed   |
| Factory immobiliser installed      | Yes               |
| Speed limiter installed            | No                |
| Drive configuration                | RWD               |
| Gross vehicle weight               | 3500kg            |
| Towing capacity                    | 1800              |
| Tow bar installed                  | Yes               |


#### Off side front

| Age (month/year) Manufactured | 20/17                      |
|-------------------------------|----------------------------|
| Make, brand.                  | Budget                     |
| Tyre size                     | 225/65/R16                 |
| Pressure 1                    |                            |
| Pressure 2                    |                            |
| Wearing / Perishing (inner)   | none                       |
| Wearing / Perishing (outer)   | None                       |
| tread depth (mm)              | 6                          |
| General comments              | good tyre decent life left |





Images of tyre



#### Near side front

| Age (month/year) Manufactured | 20/17              |
|-------------------------------|--------------------|
| Make, brand.                  | Budget             |
| Tyre size                     | 225/65/R16         |
| Pressure 1                    |                    |
| Pressure 2                    |                    |
| Wearing / Perishing (inner)   | none               |
| Wearing / Perishing (outer)   | None               |
| tread depth (mm)              | 4                  |
| General comments              | good tyre but worn |









#### near side rear

| Age (month/year) Manufactured | 20/17                    |
|-------------------------------|--------------------------|
| Make, brand.                  | Budget                   |
| Tyre size                     | 225/65/R16               |
| Pressure 1                    |                          |
| Pressure 2                    |                          |
| Wearing / Perishing (inner)   | none                     |
| Wearing / Perishing (outer)   | None                     |
| tread depth (mm)              | 7                        |
| General comments              | great tyre loads of life |





Images of tyre



#### Off side rear

| Age (month/year) Manufactured | 20/17                  |
|-------------------------------|------------------------|
| Make, brand.                  | Budget                 |
| Tyre size                     | 225/65/R16             |
| Pressure 1                    |                        |
| Pressure 2                    |                        |
| Wearing / Perishing (inner)   | none                   |
| Wearing / Perishing (outer)   | None                   |
| tread depth (mm)              | 7                      |
| General comments              | good tyre lots of life |



Images of tyre



#### off side Inner (for twin wheel vans)

| Is the vehicle a twin wheel axle? (if no don't fill out) |  |
|--|--|
| Age (month/year) Manufactured                            |  |
| Make, brand.   |  |
| Tyre size  |  |
| Pressure 1   |  |
| Pressure 2   |  |
| Wearing / Perishing (inner)                              |  |
| Wearing / Perishing (outer)                              |  |



| tread depth (mm) |  |
|------------------|--|
| General comments |  |
| Images of tyre   |  |

### near side Inner (for twin wheel vans)

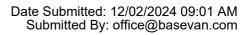
| Is the vehicle a twin wheel axle? (if no don't fill out) |  |
|--|--|
| Age (month/year) Manufactured                            |  |
| Make, brand.   |  |
| Tyre size  |  |
| Pressure 1   |  |
| Pressure 2   |  |
| Wearing / Perishing (inner)                              |  |
| Wearing / Perishing (outer)                              |  |
| tread depth (mm)   |  |
| General comments   |  |
| Images of tyre   |  |

#### Spare wheel

| Spare installed? (If no, don't fill out) |  |
|--|--|
| Age (month/year) Manufactured            |  |
| Make, brand.                             |  |
| Tyre size                                |  |
| Pressure 1                               |  |
| Pressure 2                               |  |
| Wearing / Perishing (inner)              |  |
| Wearing / Perishing (outer)              |  |
| tread depth (mm)                         |  |
| General comments                         |  |
| Images of tyre                           |  |

#### **Vehicle locking**

| Factory central locking fitted?                      | Yes |
|--|-----|
| Response from key fob?                               | Yes |
| Response from in-cab locking button?                 | No  |
| Do all the doors lock from central locking function? | All |





| Select the following doors that lock.   | N/S Front, O/S Front, N/S SL, N/S Rear, O/S Rear |
|---|--|
| Method of locking   | Fob  |
| In conclusion can all the doors be<br>locked in some way and thus the<br>vehicle can be left unattended at<br>night safely? | Yes  |
| How many keys present at time of inspection?  |  |
| Comment   | works as intended                                |
| In cab checks   |  |
|   |  |

| Number of seats (cab only) | Driver & 2 passenger  |
|----------------------------|-----------------------|
| Cab heater check           | Works on all settings |
| Comment on cab heater      | works as intended     |



| Electric windows present                    | No  |
|---|---|
| Cab windows function check                  | Passenger side function, Driver side function |
| Air conditioning present                    | No  |
| Charging socket present (cigarette lighter) | Yes   |
| Function working?                           | Yes   |
| Radio / Media system fitted?                | Yes   |
| Radio / media system check                  | Functions                                     |
| Reverse camera present?                     | No  |
| Reverse camera functioning?                 | N/A   |
| Show any damage or missing items            |   |

#### General mechanical checks

| Fuel level                        | 3/4 Full                  |
|-----------------------------------|---------------------------|
| Oil level                         | Full                      |
| Oil conditon                      | Clean                     |
| Start up, chassis battery check   | Started without jump pack |
| Start-up from cold                | Instant                   |
| Exhaust smoke from cold           | Normal                    |
| Output Voltage of Alternator test | 14.2v                     |
| Chain or Belt driven engine?      | Belt                      |
| If belt any proof of change?      | -                         |
| Coolant condition                 | Clean                     |
| Coolant level                     | Medium                    |
| Anti-freeze temperature check     | -15                       |
| Washer fluid                      | Full                      |
| Brake fluid                       | Full                      |
| Power steering fluid              | Maximum                   |
| Dashboard warning light           | No warning lights         |
| OBD Scan results                  |                           |
| Engine bay photo                  |                           |
| Comment                           |                           |