

### **Basevan.com General Inspection**

Inspection details

Name of inspector	Franklyn T Bromfield
Date of inspection	05/04/2025
Signature	FA

#### Vehicle details

V CI IIOIC GCIGIIO	
Vehicle registration	LO14VGM
Vehicle chassis no.	VF3YDTMFC12578837
Miles (if in km, multiply by 0.62)	118.854
Make	peugeot
Model	boxer
Transmission	Manual, 6 speed
Factory immobiliser installed	Yes
Speed limiter installed	No
Drive configuration	FWD
Gross Vehicle Weight (kg)	3500
Towing capacity	2500
Tow bar installed	No


### Off side front

Age (month/year) Manufactured	32/21
Make, brand.	Michelin
Tyre size	225/75/R16
Pressure 1	
Pressure 2	
Wearing / Perishing (inner)	none
Wearing / Perishing (outer)	None
tread depth (mm)	7
General comments	great tyre



# **Basevan.com General Inspection**


Images of tyre



Powered by 🍫 fastfield Page 2 of 11



# **Basevan.com General Inspection**



#### Near side front

Age (month/year) Manufactured	36/19
Make, brand.	Michelin
Tyre size	225/75/R16
Pressure 1	
Pressure 2	
Wearing / Perishing (inner)	none
Wearing / Perishing (outer)	None
tread depth (mm)	6
General comments	good tyre but older than OS




# **Basevan.com General Inspection**

Images of tyre





# **Basevan.com General Inspection**



#### near side rear

Age (month/year) Manufactured	33/21
Make, brand.	Continental
Tyre size	225/75/R16
Pressure 1	
Pressure 2	
Wearing / Perishing (inner)	none
Wearing / Perishing (outer)	None
tread depth (mm)	6
General comments	good tyre, nice tread



# **Basevan.com General Inspection**

Images of tyre




#### Off side rear

Age (month/year) Manufactured	02/23	
Make, brand.	Michelin	
Tyre size	225/75/R16	
Pressure 1		
Pressure 2		
Wearing / Perishing (inner)	none	
Wearing / Perishing (outer)	None	
tread depth (mm)	7	
General comments	basically new, minimal wear	



# **Basevan.com General Inspection**

Images of tyre



### off side Inner (for twin wheel vans)

Is the vehicle a twin wheel axle? (if no don't fill out)	No
Age (month/year) Manufactured	
Make, brand.	
Tyre size	
Pressure 1	
Pressure 2	
Wearing / Perishing (inner)	
Wearing / Perishing (outer)	



### **Basevan.com General Inspection**

tread depth (mm)	
General comments	
Images of tyre	

near side Inner (for twin wheel vans)

Thear side littler (for twiff wheel varis)	
Is the vehicle a twin wheel axle? (if no don't fill out)	No
Age (month/year) Manufactured	
Make, brand.	
Tyre size	
Pressure 1	
Pressure 2	
Wearing / Perishing (inner)	
Wearing / Perishing (outer)	
tread depth (mm)	
General comments	
Images of tyre	

#### **Spare wheel**

Spare wheel	
Spare installed? (If no, don't fill out)	No
Age (month/year) Manufactured	
Make, brand.	
Tyre size	
Pressure 1	
Pressure 2	
Wearing / Perishing (inner)	
Wearing / Perishing (outer)	
tread depth (mm)	
General comments	
Images of tyre	

#### **Vehicle locking**

Factory central locking fitted?	Yes
Response from key fob?	No
Response from in-cab locking button?	No
Do all the doors lock from central locking function?	Some



### **Basevan.com General Inspection**

Select the following doors that lock.	O/S Front
Method of locking	Key
In conclusion can all the doors be locked in some way and thus the vehicle can be left unattended at night safely?	No

How many keys present at time of inspection?



#### In cab checks

Comment

III Oub Ollooko	
Number of seats (cab only)	Driver & 1 passenger
Cab heater check	Works on all settings
Comment on cab heater	1,2,3,4 all good



### **Basevan.com General Inspection**

Electric windows present	Yes
Cab windows function check	Driver side function, Passenger side function
Air conditioning present	Yes
Charging socket present (cigarette lighter)	Yes
Function working?	Yes
Radio / Media system fitted?	Yes
Radio / media system check	Functions
Reverse camera present?	Yes
Reverse camera functioning?	No
Show any damage or missing items	

### General mechanical checks

Fuel level	1/2 Full
Oil level	Full
Oil conditon	Clean
Start up, chassis battery check	Started without jump pack, Chassis battery new
Start-up from cold	Instant
Exhaust smoke from cold	Normal
Output Voltage of Alternator test	13.7
Chain or Belt driven engine?	Chain
If belt any proof of change?	n/a
Coolant condition	Clean
Coolant level	Full
Anti-freeze temperature check	-16
Washer fluid	Full
Brake fluid	Full
Power steering fluid	Maximum
Dashboard warning light	No warning lights
OBD Scan results	



# **Basevan.com General Inspection**

Engine bay photo



Comment

mechanically very good

Powered by 🍫 fastfield Page 11 of 11